

- COTTON
- COCUDAKL
- KAPAS

Kedia Stock & Commodities Research Pvt. Ltd.





Cotton Complex

Commodity	Expiry	Open	High	Low	Close	% Change
COTTONCANDY	30-Nov-23	60980.00	60980.00	60400.00	60700.00	0.26
COTTONCANDY	31-Jan-24	61080.00	61080.00	61080.00	61080.00	1.63
COCUDAKL	20-Dec-23	2,610.00	2,635.00	2,591.00	2,622.00	0.58
COCUDAKL	19-Jan-24	2,600.00	2,631.00	2,595.00	2,617.00	0.31
KAPAS	30-Apr-24	1,570.00	1,584.50	1,566.00	1,578.00	0.45

International Rates

Commodity	Price	Open	High	Low	% Chg
US COTTON	86.15	85.86	86.15	85.86	0.28
ZCE COTTON	17345.00	17290.00	17505.00	17190.00	-0.17
ZCE COTTON YARN	22410.00	22800.00	22800.00	22015.00	-3.41
USDINR	83.00	83.00	82.80	82.97	-0.12


Cotton candy prices saw a 0.26% increase, closing at 60,700, driven by reports of pink bollworm infestation in Haryana's cotton belt. The global cotton industry faces production and consumption reductions in the 2023-24 outlook. In the U.S., projections for 2023/24 include lower cotton production, exports, and ending stocks. Beginning stocks for 2022/23 were also increased due to large warehouse stocks, affecting projections. India's cotton sowing dropped by 3.65 lakh hectares due to poor monsoon conditions in Gujarat, mill closures, and low stock of old cotton crops. New cotton crops have started arriving, with prices above the minimum support price. Cotton picking is gaining momentum in some Indian states, and the market expects increased arrivals after September 15. Telangana's cotton area decreased due to unfavorable conditions, but picking is expected to accelerate in November. The pre-sowing price forecast for cotton in 2023-24 anticipates normal rainfall and expanded crop area. In the Rajkot spot market, prices closed at 29,181.45 Rupees, down by -0.01%. Technically, the cotton candy market witnessed fresh buying with a 1.01% increase in open interest, settling at 100 contracts. Support is at 60,400, with potential testing of 60,110, while resistance is at 60,980, with a move above possibly testing 61,270.

Disclaimer: http://bit.ly/2ziDavw

kediaadvisory.com











Spot Rates

Commodity	Location	Price	% Chg
29 mm Cotton	राजकोट	29,181.45	-0.01
29 mm Cotton	कादी	29,162.00	-0.49

Open Interest Snapshot

Commodity	Expiry	% Change	% Oi Change	Oi Status
COTTONCANDY	30-Nov-23	0.26	1.01	Fresh Buying

Technical Chart



BUY COTTONCANDY NOV @ 60500 SL 60300 TGT 60800-61000. MCX


Trading Levels

Commodity	Expiry	Close	R2	R1	PP	\$1	\$2
COTTONCANDY	30-Nov-23	60700.00	61270.00	60980.00	60690.00	60400.00	60110.00
COTTONCANDY	31-Jan-24	61080.00	61080.00	61080.00	61080.00	61080.00	61080.00

Disclaimer: http://bit.ly/2ziDavw













Spot Rates

Commodity	Location	Price	% Chg
Cotton Seed Oilcake	आकोला	2,704.25	0.51
Cotton Seed Oilcake	कादी	2,676.70	0.07

Open Interest Snapshot

Commodity	Expiry	% Change	% Oi Change	Oi Status
COCUDAKL	20-Dec-23	0.58	4.86	Fresh Buying
COCUDAKL	19-Jan-24	0.31	18.50	Fresh Buying

Technical Chart



BUY COCUDAKL DEC @ 2600 SL 2560 TGT 2650-2680. NCDEX

Trading Levels


Commodity	Expiry	Close	R2	R1	PP	\$1	\$2
COCUDAKL	20-Dec-23	2,622.00	2660.00	2616.00	2616.00	2597.00	2572.00
COCUDAKL	19-Jan-24	2,617.00	2650.00	2614.00	2614.00	2597.00	2578.00

Disclaimer: http://bit.ly/2ziDavw













Spot Rates

Commodity	Location	Price	% Chg
Kapas	राजकोट	1,510.30	-0.15
Kapas	कादी	1,528.10	-1.66

Open Interest Snapshot

Commodity	Expiry	% Change	% Oi Change	Oi Status
KAPAS	30-Apr-24	0.45	-5.31	Fresh Buying

Technical Chart



BUY KAPAS APR @ 1570 SL 1555 TGT 1590-1600. NCDEX

Trading Levels

Commodity	Expiry	Close	R2	R1	PP	S 1	\$2
KAPAS	30-Apr-24	1,578.00	1594.00	1586.00	1576.00	1568.00	1558.00

Disclaimer: http://bit.ly/2ziDavw

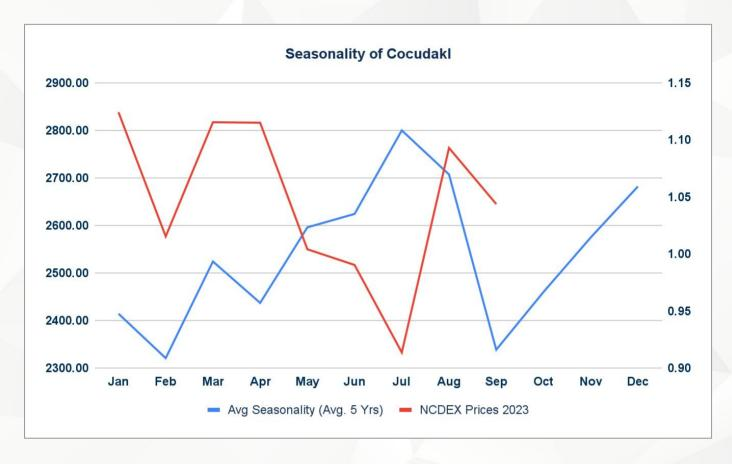
@kediaadvisory

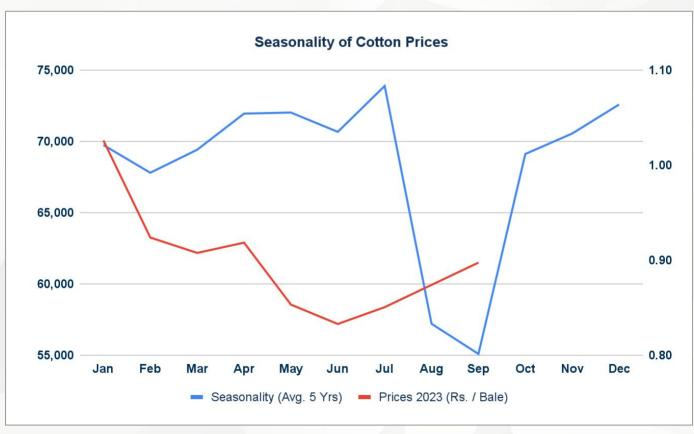












Disclaimer: http://bit.ly/2ziDavw

@kediaadvisory

/kediaadvisory







This Report is prepared and distributed by Kedia Stocks & Commodities Research Pvt Ltd. Our SEBI REGISTRATION NUMBER - INH000006156. for information purposes only. The recommendations, if any, made herein are expressions of views and/or opinions and should not be deemed or construed to be neither advice for the purpose of purchase or sale through KSCRPL nor any solicitation or offering of any investment /trading opportunity. These information/opinions/ views are not meant to serve as a professional investment guide for the readers. No action is solicited based upon the information provided herein. Recipients of this Report should rely on information/data arising out of their own investigations. Readers are advised to seek independent professional advice and arrive at an informed trading/investment decision before executing any trades or making any investments. This Report has been prepared on the basis of publicly available information, internally developed data and other sources believed by KSCRPL to be reliable. KSCRPL or its directors, employees, affiliates or representatives do not assume any responsibility for or warrant the accuracy, completeness, adequacy and reliability of such information/opinions/ views. While due care has been taken to ensure that the disclosures and opinions given are fair and reasonable, none of the directors, employees, affiliates or representatives of KSCRPL shall be liable for any direct, indirect, special, incidental, consequential, punitive or exemplary damages, including lost profits arising in any way whatsoever from the information/opinions/views contained in this Report. The possession, circulation and/or distribution of this Report may be restricted or regulated in certain jurisdictions by appropriate laws. No action has been or will be taken by KSCRPL in any jurisdiction (other than India), where any action for such purpose (s) is required. Accordingly, this Report shall not be possessed, circulated and/ or distributed in any such country or jurisdiction unless such action is in compliance with all applicable laws and regulations of such country or jurisdiction. KSCRPL requires such a recipient to inform himself about and to observe any restrictions at his own expense, without any liability to KSCRPL. Any dispute arising out of this Report shall be subject to the exclusive jurisdiction of the Courts in India.



KEDIA STOCKS & COMMODITIES RESEARCH PVT LTD

Mumbai, India

SEBI REGISTRATION NUMBER - INHO00006156

For more details, please contact: +91 93234 06035 / 96195 51022

Email: info@kediaadvisory.com

Regd.Off.: 1, 2, 3 & 4, 1st Floor, Tulip Bldg, Flower Valley Complex, Khadakpada Circle, Kalyan-(W), Mumbai-421301